

# EFFECTS OF CHARCOAL AND ORGANIC FERTILIZER ON PHOSPORUS ADSORPTION AND BIOAVAILABILITY IN SOILS OF THE CENTRAL AMAZON

Newton Paulo Souza Falcão <sup>(1)</sup>, Newton Pardo <sup>(1)</sup>, Jone Liborio Uchoa <sup>(1)</sup>, Bruno Lima <sup>(1)</sup> Elson da Costa Passos <sup>(1)</sup>, Andreza Morais de Souza <sup>(1)</sup>, Nicholas Brian Comerford <sup>(2)</sup> (1) INPA, Cx. Postal 478. CEP 69070-080, Manaus, AM. Brazil. <u>nalcano @inpa.gov.br</u> (2) University of Florida. Gainesville. USA, <u>ho@@lfl.edu</u>



#### INTRODUCTION

The utility of charcoal as a nutrient management tool is partially based on its sophion and exchange properties for plant nutrients. The cation exchange properties and ammonium fixation potential of charcoal sources have long been identified (Banaga 1965, 1666). However, the P sophion and P release characteristics of biochara are still undocumented, event though there has been an increasing interest in Terra Preta do Indio (Dark Earth Solis). The nutrient management properties of character also a do indio (Dark Earth Solis). The nutrient management properties of character also are central to understanding the acknowledged influence of biochar on nutrient leaching and fertilizer efficiency (Qurinude et al. 2004). The two objectives of this series of studies were to (1) investigate the P adsorptive capacity and the unitren bioavaitability of different sources of wood and temperatures of carbonization, (2) study the use of charcoal in remediation of degraded soils under both greenhouse and field environments.

#### METHODOLOGY

This research was developed in three steps. The first one was in laboratory as pyrolysis of tree species (ingå, inbaŭba and Lacre) and three combustion temperatures (400, 600 and 800°C) accomplisher da s 3 x 3 factorial arrangement with five replication. In all samples were measured extractable macro and micronutrients levels phosphorus adsorption isotherm.

The second was a greenhouse experiments was developed as factorial 5 x 5 arrangement of five levels of charcoal powder and five levels of cow manure. The specie was faveira seeding (Etherotobum cyclicargum (Jacq), Grideb. The solit was an Oxistio and specie used for charcoal production was (Vismia guianensis), at 600 celclus degree carbonization temperature.

The third one was a field experiment arranged as factorial design with five treatments (T1: control, T2: nature phosphate, T3: nature phosphate plus charcoal powder, T4: nature phosphate plus organic composit. T5: nature phosphate plus charcoal powder plus organic compost and 3 replication. The soil is a Cambissolo Háplico distrifico and the specie was larce V<sub>aut</sub>anensis

### RESULTS AND DISCUSSION

Experiment I. If blochar is to be used as a soil amendment, the extractability of its nutrient content describes its potential as a fentilizer material for nutrients that do not volatilize at the temperatures of carbonization and may provide an early indicator of any toxicity problems that could track the use charcoat. The average coefficient of variation of the 5 replicates for extractable nutrients was 7% (P), 11% (Fe), 12% (Zn), 4% (Mn), 40% (Cu) and 4% (Fo). The resulting analysis of variation indicated a complicated pattern of extractable nutrients, what a strong interaction between temperature and tree species for extinctable, 0.01 for all nutrients). Because of the generally high precision of the replicates, the vast majority of nutrient contents in the blochars were determined to be sionlineanty different (Fizure 1).

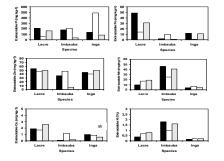
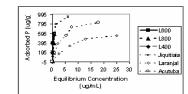
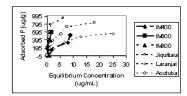


Figure 1. Mehlich extractable P, K, Fe, Mn, Zn and Cu from the charcoal formed from three native pioneer species of the central Amazon region of Brazil. Lacre, Ingá and Imbadba are the three pioneer tree species. The bars represent the pyrolysis temperatures: the solid black bar is 4000C, the clear bar is 6000C and the stippled bar is 8000C.

Charcoal in Terra Preta, or charcoal made from native wood species today, is not necessarily formed at these high temperatures so their P sorption characteristics are not well documented. These data (Figure 3) show that both Terra Preta charcoal (-2mm) and charcoal made from native species between 400 and 800 C (-2mm) can be variable; yet all materials have significant P sorption capacity. P sorption onto charcoal from Larce and Ingå was similar for all three combuston temperatures, both species produced P sorption isotherms that were not statistically different from the charcoal from Lorra Preta al Jourilia.





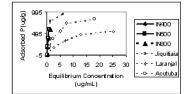


Figure 2. P sorption isotherms for three pioneer Amazonian tree species carbonized at three temperatures and then grown to pass a 2mm sive. Included in each graph are the isotherms for the charcoal from the tree Terra Preta solis where the charcoal was -2mm diameter. The letters in the legends stand for the tree species (L=Lacre; IM = Imbabia; IN = Ingå) and the numbers stand for the pryotysis temperatures in degrees centrigrade.

Experiment II. When charcoal was added to sol in a greenhouse environment, seedings of the tropical tree species, Enterobbius cyclocarpum, there was no effect to seeding biomass; however the soil had increased exchangeable K, discreased exchangeable AI and greatly increased soil pH (Figure 3.1 B biochar is to be used as as soil amendment, the extractability of its nutrient content describes its potential as a fertilizer material for nutrients that do not volatilize at the temperatures of carbonization and may provide an early indicator of any toxicity problems that could track the use charcoal.




Figure 3. Effect of diferents levels of charcoal powder on soil pH, available phosphorus, aluminium, iron, calcium and potassium exchangeable. The lower pH value of 4.7 was found for control treatment and the higher value (5.0) was found on treatment 4 that received a combination of organic compost plus nature phosphate. These results revealed an extremely acidy soil condition, characteristic of the most soil unit found in Anzacon region (Vieira, 1975; Sanchez, 1979; Vieira, 1988). Some factors can be contributing for that acidity index like for instance: the picked up of the A, B and part of C horizon and also the strong rain during the wet season leading for high loose of base cations (Ca, Mg and K) by leaching, leaving the soil with much more AI and H in the exchange complex then base.

of base cations (Ca, Mg and K) by leaching, leaving the soil with much more Al and H in the exchange complex then base. Ther results presented statistic differences in sol available P. The induce hyber and the two available P was found on treatment 4 (nature phosphate plus organic compost) and the lower in the control treatment. The results of available P content, extracted by Mehlich 1, for Brazilian very clayed soil ranged from 6.0 to 10.0 mg kg-1. Havin *et al.*, (2005) mentioned that sol solution P connormation required by most databits varies from 0.030 to 0.3 mg ko-1.

In the control relations in the value to evaluate a contrel, estructure by memory in our parameter values and experiment of a control relations and experiment of a control relation of a control rela





eighteen months after planting

1.27 ab 5.77

1.43 bc

Ca Mg K P Fe Zn Mn

6.70 1.47 bc 5.9

Macronutrient (g kg<sup>-1</sup>)

Table 2. Foliar nutrients concentration on Lacre (Vismia guianensis)

5.92

Mean followed by the same letter do not differ by Tukey test at 5%

Table 4. Efect of charcoal powder and organic compost on total dr

matter of faveira (Enterolobium barnebianum) with six months after seedling Cow Manure Charcoal powder (t há\*)

0 20 40 60 2,04 AB 2,47 A 2,03 A 1,88 AB

2.30 ab 2.70 a 1.86 bc 2.11 b

1,65 ab B 2,75 a 1,46 b A 2,31 ab 1,60 ab A

204 abc 303 a 186 bc 283 ab A 145 c A

3,08 a A 2,59 a 1,92 ab 2,05 ab 1,36 b A

owed by the same capital letter in colum and small letter in the line do not

2,70 a AB 2,68 a 2,03 ab 1,49 b B 1,46 b A

Table 1. Soil chemical characterisitc (0-20 cm depth) eighteen months

	Prof.	pH	P	K+	Ca++	Mg++	A1
	cm	H2O	mg/kg	Cmolc/kg			
T1	0-20	4,9	0,3 a	0,22	1,69	0,24	3,73
T2	0-20	4,9	1,2 ac	0,08	1,22	0,09	4,1
T3	0-20	4,7	1,1 ac	0,10	1,47	0,14	3,46
T4	0-20	4,9	5,4 b	0,11	2,01	0,12	3,43
T5	0-20	5,0	4.3 bc	0,10	1,62	0,09	3,55

Mean followed by the same letter do not differ by Tukey test at 5%



(thá<sup>4</sup>)

20

Average

differ by Tukey test at 5%

Mean fel

Freatmen

T1 6.34 1.11 a 5.78

T2

T3 6.19

T4 7.12 1.43 bc 5.17



0.871 a 143.5 ab

1.219 a 124.9 ab

1.313 a 95.5 a

2.532 b 147.6 ab

2.949 b 147.6 ab 24.0

Micronutrient (mg kg<sup>-1</sup>)

18.5 21.2

19.8 22.9

19.5 20.8

24.8 19.4

16.5

Average

1.95 A

2.24 A

2.20 A

2,07 A

1.62 /

1.50

Table 3. Dry matter weigh of leaves (LDM); stems (SDM), trunk (TDM) and total dry matter (TDM)

	Treat.	Treat. LDM		TDM	Total dry matter				
		(g)	(g)	(g)	(g)				
[	T1	51,13 a	46,66 a	72,78 a	170,58 a				
	T2	82,94 ab	74,07 a	122,93 ab	279,94 ab				
	T3	91,88 ab	68,51 a	124,76 ab	285,16 ab				
21	T4	131,81 bc	101,15 a	105,33 ac	338,30 ab				
	T5	161,72 c	116,43 a	239,30 b	517,46 b				
	Mean follows	Mean followed by the same letter do not differ by Tukey test at 5%							

Mean followed by the same letter do not differ by Tukey test at 5%

## CONCLUSIONS

The biochar yield of three common pioneer tree species was approximately 25% of the initial dry weight with significant extractable nutrient concentrations of P, K and micronutrients.

The concentrations did not indicate any potential concern over toxicity of these elements to plant production. More importantly, biochars formed under a range of temperature far below the temperatures used to produce activated charcoal were shown to be efficient P sorbers.

There was no evidence that the pyrolysis temperature was a significant control in the P sorption of Lacre and Ingá, while Imbaúba did produce bichar of lower P sorption ability at 400 0C than at temperatures 600 0C and above.

The use of biochar to enhance soil nutrient bioavailability is a worthy objective, but will require more detailed information to adequately explain soil nutrient bioavailability observations of biochar incorporation into soils.

ACKNOWLEDGEMENTS. This study was supported by CT-PETRO. Projeto temático PT-2. INPA by Amazon Dark Earth Institutional Project and we would like to thanks Sandoval do Nascimento Morais, Jonas de Oliveira Morais and Mozanei Porfirio da Trindade.