Soybean Photosynthesis and Growth Responses to Temperature During Reproductive Stage under Elevated CO, Guangli Xu^{1&2}, Shardendu K. Singh^{1&3}, Vangimalla R. Reddy¹

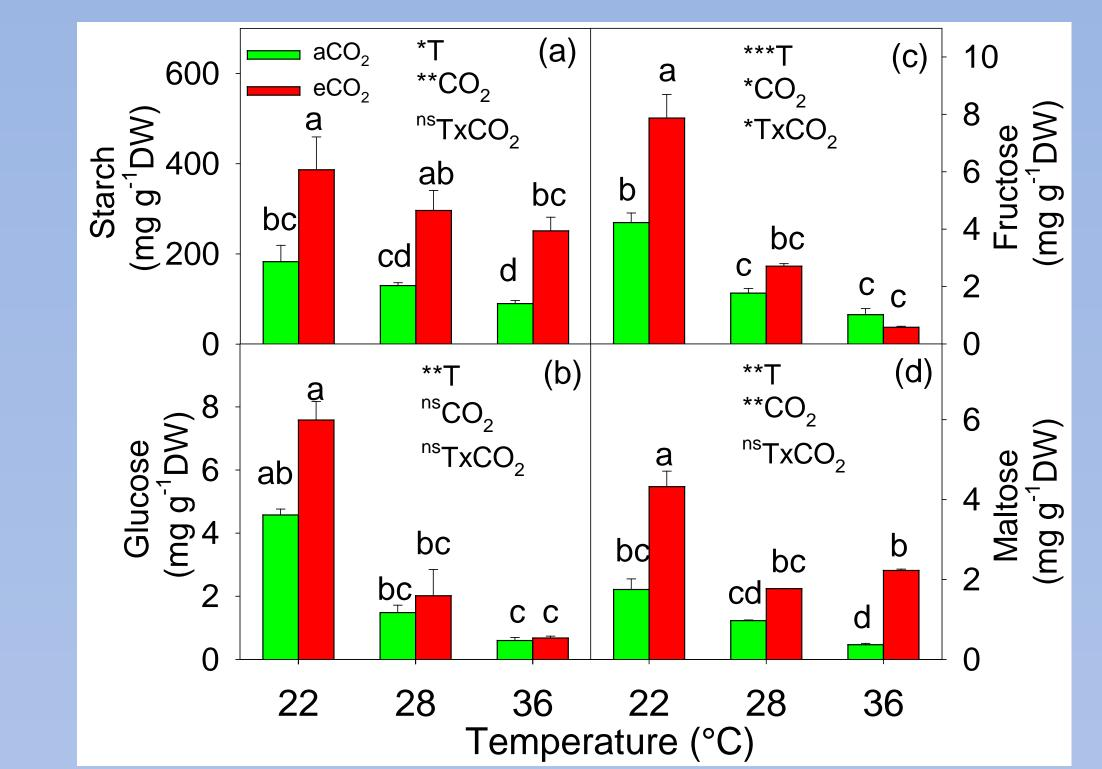
¹USDA-ARS, Crop Systems and Global Change Laboratory, Beltsville, MD; ²Department of Agronomy, Sichuan Agricultural University, Chengdu, China; ³Wye Research and Education Center, University of Maryland, Queenstown, MD

INTRODUCTION

- Soybean growth is more sensitive to high or low temperature stress especially during the reproductive stages.
- Due to the growth stimulation, elevated CO₂ (eCO₂) concentration might compensate the losses caused by temperature stress.
- However, the low or high

(d) (a) aCO₂ ر ه⁻ 500 80 eCO₂ ^{ns}CO₂ E 400 ^{ns}TxCO₂ ^{ns}TxCO₂ ab a 60 О[~] 300 (%) ab a ab lound 200 40 _∽ abc bc C C 20 ຮູ້ 100 $\overline{}$ (e) (b) **T ່ທ 500 **T 80

RESULTS





- temperature may exert distinct regulatory control upon the growth stimulation by eCO_2 .
- Moreover, soybean acclimation to eCO₂ is commonly observed which might be driven by the processes that limit the photosynthetic capacity.

OBJECTIVE

To evaluate the combined effect of temperature and CO₂ on photosynthetic processes, carbohydrate metabolism and growth in soybean.

METHODS

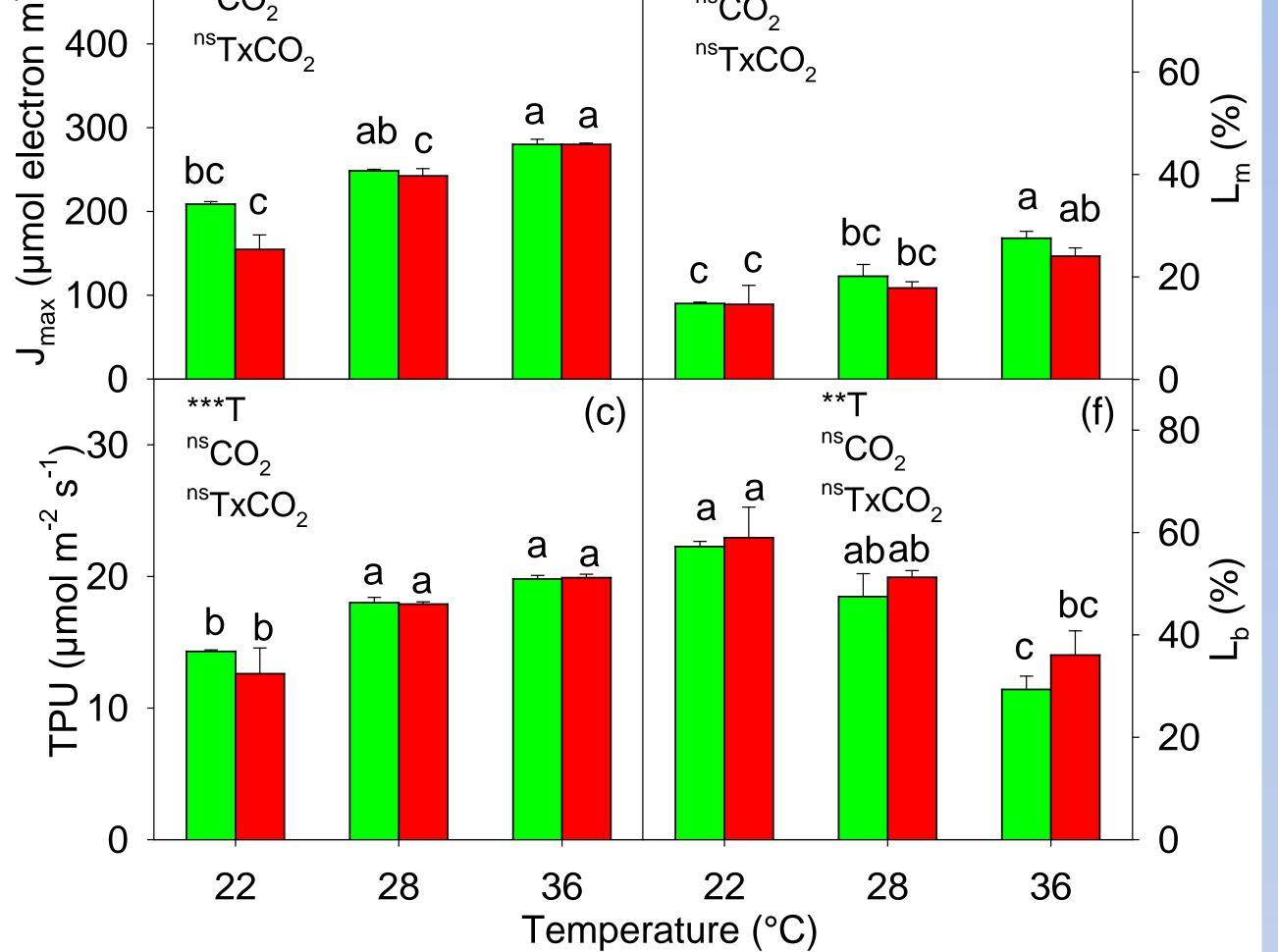


Fig.1 Effect of temperature on maximum rate of carboxylation (V_{Cmax}, a) and electron transport (J_{max}, b), triose phosphate utilization (TPU, c), and stomatal (L_s, d), mesophyll (L_m, e) and photo-biochemical (L_b, f) limitations to photosynthesis in

Fig.2 Effect of temperature on leaf starch (a), glucose (b) fructose (c), and maltose (d) concentrations of soybean under aCO₂ and eCO₂.

DISCUSSION AND CONCLUSIONS

1. Acclimation of soybean to eCO₂ was evident from it's insignificant effect on the key biochemical parameters of A/C_i curve (V_{Cmax} , J_{max} and TPU) and on the photosynthetic limitations (L_s , L_m and L_h) (Fig.1). 2. This might be due to the restricted utilization of the photosynthetic products as deduced from the accumulation of starch and carbohydrate fractions, glucose, fructose and maltose at eCO₂ (Fig. 2). 3. The V_{Cmax}, J_{max}, TPU, L_s and L_m showed an increasing pattern as temperature increased but L_b along with the starch and other carbohydrate fractions exhibited an opposite response suggesting the role of slower metabolic processes at LT and OT to inhibit photosynthetic capacity due to higher photobiochemical limitations (Fig.1 & 2). 4. The L_b was the main factor limiting A at LT and OT across CO₂. However, L_s contributed the most at HT. 5. The eCO₂ increased A_{max} and Φ , especially at OT and HT showing direct effect of eCO_2 on A (Fig. 3). 6. Despite the acclimation of A at eCO_2 , the biomass and seed production increased substantially across

1. Soybean (cv. NC-Roy) was grown in six controlled environmental growth chambers maintained at 12 h day/12 h night temperature of 28/24°C and half of the chambers assigned to either at ambient (400; aCO₂) or elevated CO₂ (800 μ mol mol⁻¹; eCO₂) until flowering.

- 2. Thereafter, day/night temperature treatments of 28/24°C (optimum temperature; OT), and two temperature stress as 36/32°C (high temperature; HT) and 22/18°C (low temperature; LT) were initiated until maturity.
- 3. Growth, photosynthesis (A) responses to intercellular CO₂ concentration (A/C_i) and

soybean grown under aCO₂ and eCO₂.

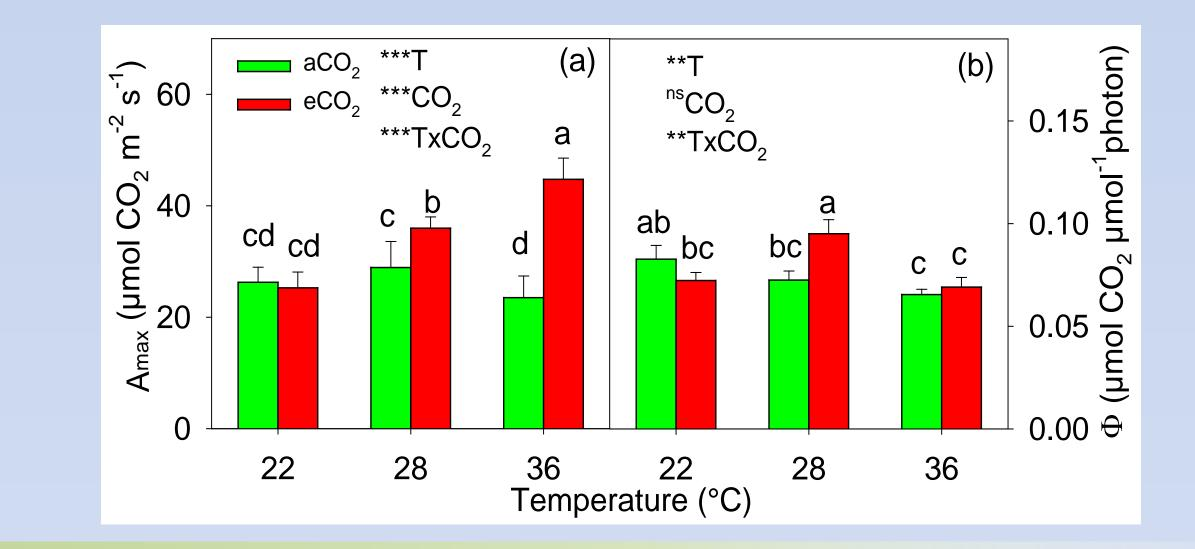
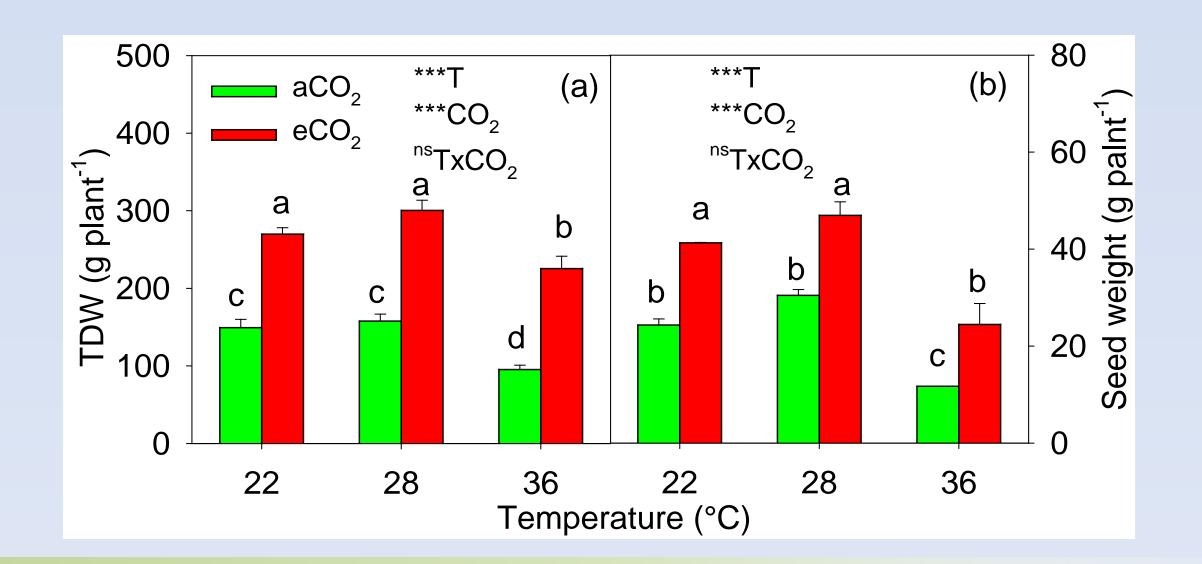


Fig.3 Effect of temperature on light saturated maximum rate of CO_2 assimilation (A_{max} , a) and maximum apparent quantum efficiency (Φ , b) of soybean under aCO₂ and eCO₂.



temperature. This might be attributed to the overall increased growth, A_{max}, leaf area and canopy photosynthesis (Fig. 4).

7. Elevated CO₂, also compensated the decreased biomass and seed production caused by LT or HT at aCO₂. However, this compensation was more for biomass than seed production.

8. Thus, despite the stimulation of photosynthetic

photosynthetically active radiation

(A/PAR), and carbohydrate fractions

were measured between 45 and 50

days after planting.

