# Effects of Dicyandiamide in a Soil Applied with Anaerobic Digestion Effluent



Shuta Karino<sup>1)</sup> (e15m5711@soka-u.jp) and Shinjiro Sato<sup>1)</sup> 1) Graduate School of Engineering, Soka University, Tokyo, Japan 2015 ASA-CSSA-SSSA International Annual Meeting, November 15-18, Minneapolis, MN



#### Introduction

#### Anaerobic digestion effluents

Methane fermentation processes have gained much attentions as biogas collection technique while decomposing organic matters such as sewage sludge, animal manures, and food wastes. However, substantial amounts of anaerobic digestion effluents (ADEs) remain after the process. ADEs contain abundant plant nutrients such as nitrogen (N) and potassium, and have proven to have equivalent fertilizer effects as chemical fertilizers, although nitrous oxides (N<sub>2</sub>O) emissions can be increased from ADEs application to soils.

#### N<sub>2</sub>O emissions from agricultural soil

Ammonium-nitrogen (NH<sub>4</sub>+-N) in agricultural soils can quickly transform to nitrate-nitrogen (NO<sub>3</sub>-N) under aerobic conditions, then to N<sub>2</sub>O and nitrogen gas under anaerobic conditions. N<sub>2</sub>O is produced as nitrification by-product and/or denitrification intermediate product in these processes. It's been reported that N<sub>2</sub>O emission is mainly caused by nitrification from Andisols in Japan. In addition, nitrification inhibitors can prevent nitrification of chemical fertilizer applied to soil, but that effects in ADE-applied soils have not been understood.

# Objectives

To evaluate the effect of application of nitrification inhibitor on nitrification in ADE-applied soil

## Materials and Methods

- ◆ Soil (Hachioji, Tokyo, Japan)
  - Typic Dystrochrept (0-15 cm)
  - Oven dried (45°C) with 2 mm sieved for experiment



Table 1	Soil chemical	characteristics

Fig. 1. Typic Dystrochrept laule 1. Sun chemical characteristics

Total N (g kg <sup>-1</sup> )	NH <sub>4</sub> <sup>+</sup> -N (mg kg <sup>-1</sup> )	NO <sub>3</sub> <sup>-</sup> -N (mg kg <sup>-1</sup> )	pН	
$2.83 \pm 0.1$	$12.0 \pm 1.4$	$0.056 \pm 0.08$	$7.17 \pm 0.01$	

- ◆ Anaerobic digestion effluent
  - Derived from cow manure digestion process
  - NH<sub>4</sub>+-N accounts for 37% of TN



Table 2. ADE chemical characteristics

Total N	$NH_4^+$ -N	$NO_3$ N	pН		
$(mg L^{-1})$	$(mg L^{-1})$	$(mg L^{-1})$			
$3186 \pm 188$	$1170 \pm 52$	$0.39 \pm 0.024$	$7.90 \pm 0.01$		

- ◆ Nitrification inhibitor
  - Dicyandiamide (DCD)
  - ⇒ Applied as 10% of TN in fertilizer
- ◆ Experimental treatments

 No amendment (Cont)

Ammonium sulfate as chemical fertilizer (AS)

 Ammonium sulfate with DCD (AS+DCD) ADE (ADE) ADE with DCD (ADE+DCD)

⇒ Set up three replicate respectively, and fertilizers were applied as 140 kg N ha<sup>-1</sup> based on N recommended rate for Japanese mustard spinach (Brassica rapa).

- ◆ Incubation methods
- Incubated at 30°C with 50% of water filed pore space
- Sampling at 3, 7, 14, 21, 28, 35, 42, 49, and 56 d
- ◆ Analyses
  - NH<sub>4</sub><sup>+</sup>-N (indophenol blue method @640 nm)
  - NO<sub>3</sub>-N (ultraviolet spectrophotometric method @220 nm)
  - pH (glass electrode method)

### Results and Discussion

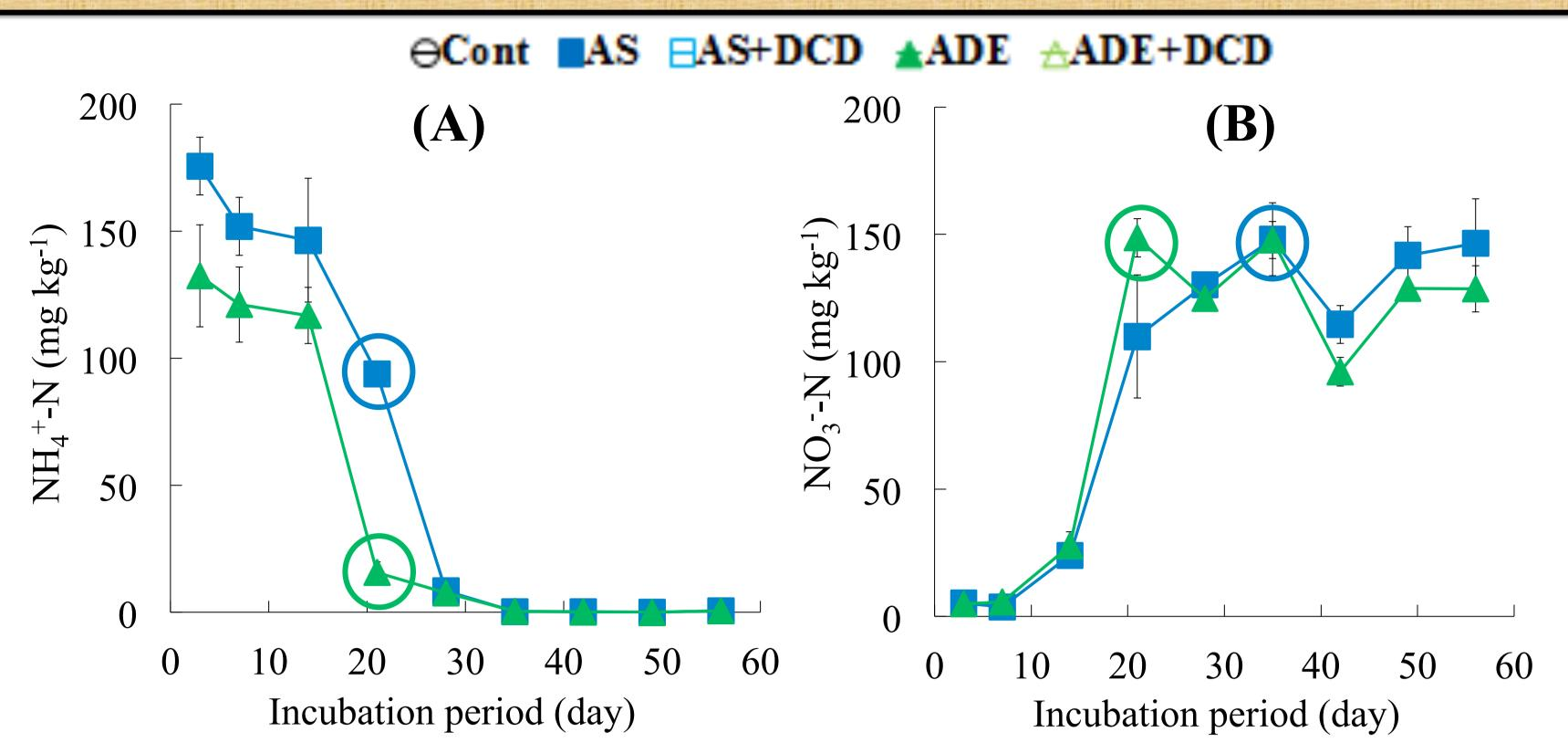


Fig. 3. Temporal change of soil (A) NH<sub>4</sub><sup>+</sup>-N (AS and ADE) and (B) NO<sub>3</sub><sup>-</sup>-N (AS and ADE)

- $\triangleright$  NH<sub>4</sub>+-N concentrations in soil with ADE decreased more quickly than those with AS.
- > NO<sub>3</sub>-N concentrations in soil with ADE reached to the maximum more quickly than those with AS.
  - ⇒ ADE showed similarly quick fertilizer effects as AS based on similar nitrification rates.

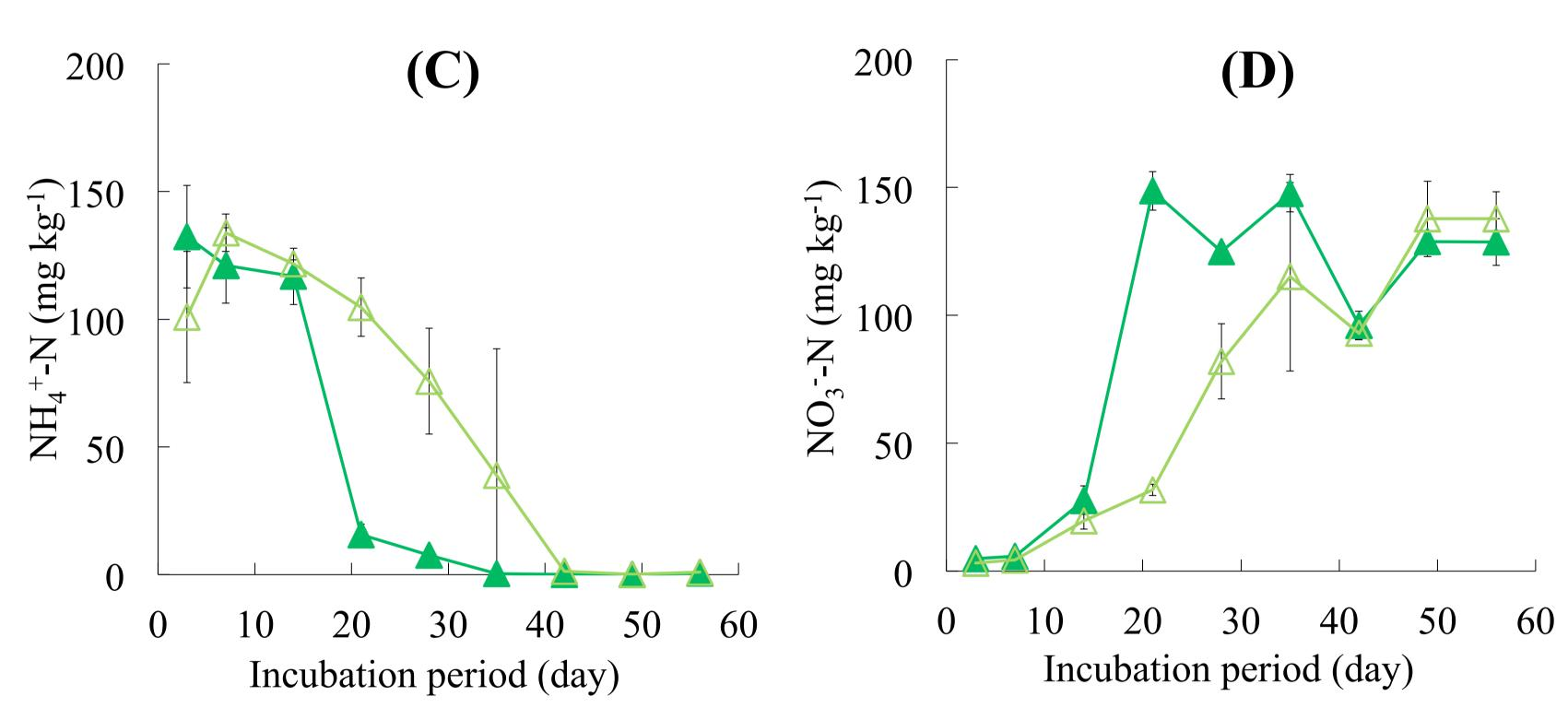


Fig. 4. Temporal change of soil (C) NH<sub>4</sub><sup>+</sup>-N (ADE and ADE+DCD) and (D) NO<sub>3</sub><sup>-</sup>-N (ADE and ADE+DCD)

- $\triangleright$  NH<sub>4</sub><sup>+</sup>-N and NO<sub>3</sub><sup>-</sup>-N concentrations in soil with ADE+DCD decreased and increased, respectively, more gradually than those with ADE.
  - **⇒** Nitrification inhibitory effect of DCD was indicated in ADE-applied soil.

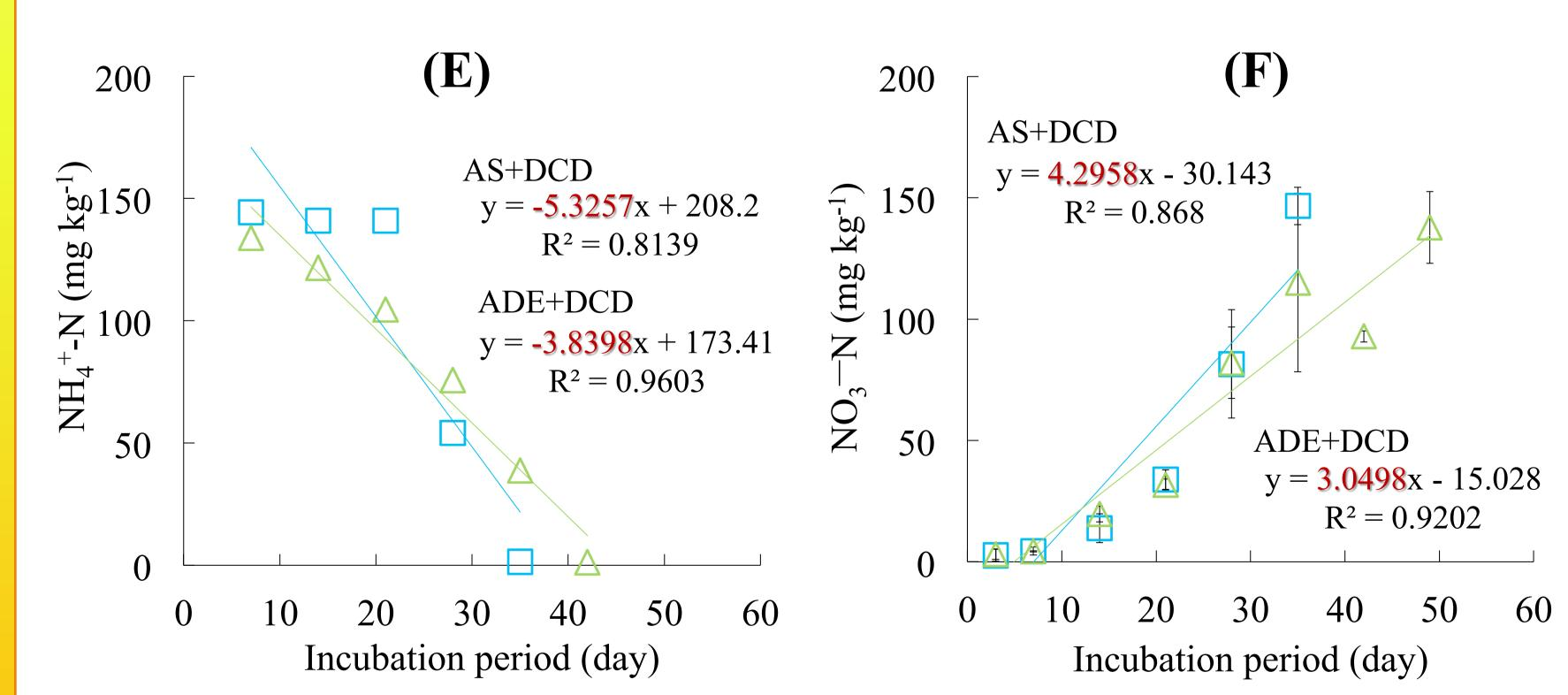


Fig. 5. Regression lines from 3 d to (E) the minimum rate on NH<sub>4</sub>+-N (AS+DCD and ADE +DCD) and (F) the maximum rate on NO<sub>3</sub>-N (AS+DCD and ADE+DCD)

- $\triangleright$  Slopes of the regression lines of NH<sub>4</sub><sup>+</sup>-N and NO<sub>3</sub><sup>-</sup>-N in soil with ADE+DCD were more gradual than those with AS+DCD, respectively.
  - ⇒ It was inferred that nitrification inhibitory effect of DCD on nitrification in ADEapplied soil was stronger compared with that in AS-applied soil.

## Conclusions

- ◆ Anaerobic digestion effluents could have similar fertilizer effects as soluble chemical fertilizers.
- ◆ Dicyandiamide showed sufficient inhibitory effects on nitrification in ADE-applied soils.
- Effect of dicyandiamide on nitrification inhibition in ADE-applied soil may be greater than that in chemical fertilizer-applied soil.