

# Soil Quality, Moisture, and Temperature Evaluation under **Different Biodegradable Mulches**



#### Sintim H.Y.<sup>1</sup>, Bandopadhyay S.<sup>2</sup>, English M.E.<sup>2</sup>, Ghimire S.<sup>3</sup>, Flury M.<sup>1</sup>, Bary A.<sup>1</sup>, Schaeffer S.<sup>2</sup>, DeBruyn J.<sup>2</sup>, Miles C.<sup>3</sup>, and Inglis D.<sup>4</sup>

<sup>1</sup>WSU Department of Crop and Soil Sciences, WA; <sup>2</sup>UTIA Biosystems Engineering and Soil Science, TN <sup>3</sup>WSU Department of Horticulture, WA; <sup>4</sup>WSU Department of Plant Pathology, WA

#### Introduction

- (BDM) > Biodegradable plastic mulch can substitute conventional polyethylene mulch (PE).
- > BDM can be soil incorporated after usage, alleviating disposal costs.
- > Microclimate and BDM impact on agricultural soil ecosystems needs to be evaluated.



Knoxville, TN field site after mulch installation.

(**)** 

**Femperati** 

emp

Mount Vernon, WA field site 3 wks after transplanting.



#### Microclimate:

- ✓ Soil temperature was less variable to depth increase in all the mulch treatments (Fig. 1). The maximum soil temperature at 0, 10, 20 cm soil depths was 54.8, 34.3, and 30.0° C, respectively.
- ✓ Soil water content differed in mulch treatments at both sites. Bare ground was generally dryer

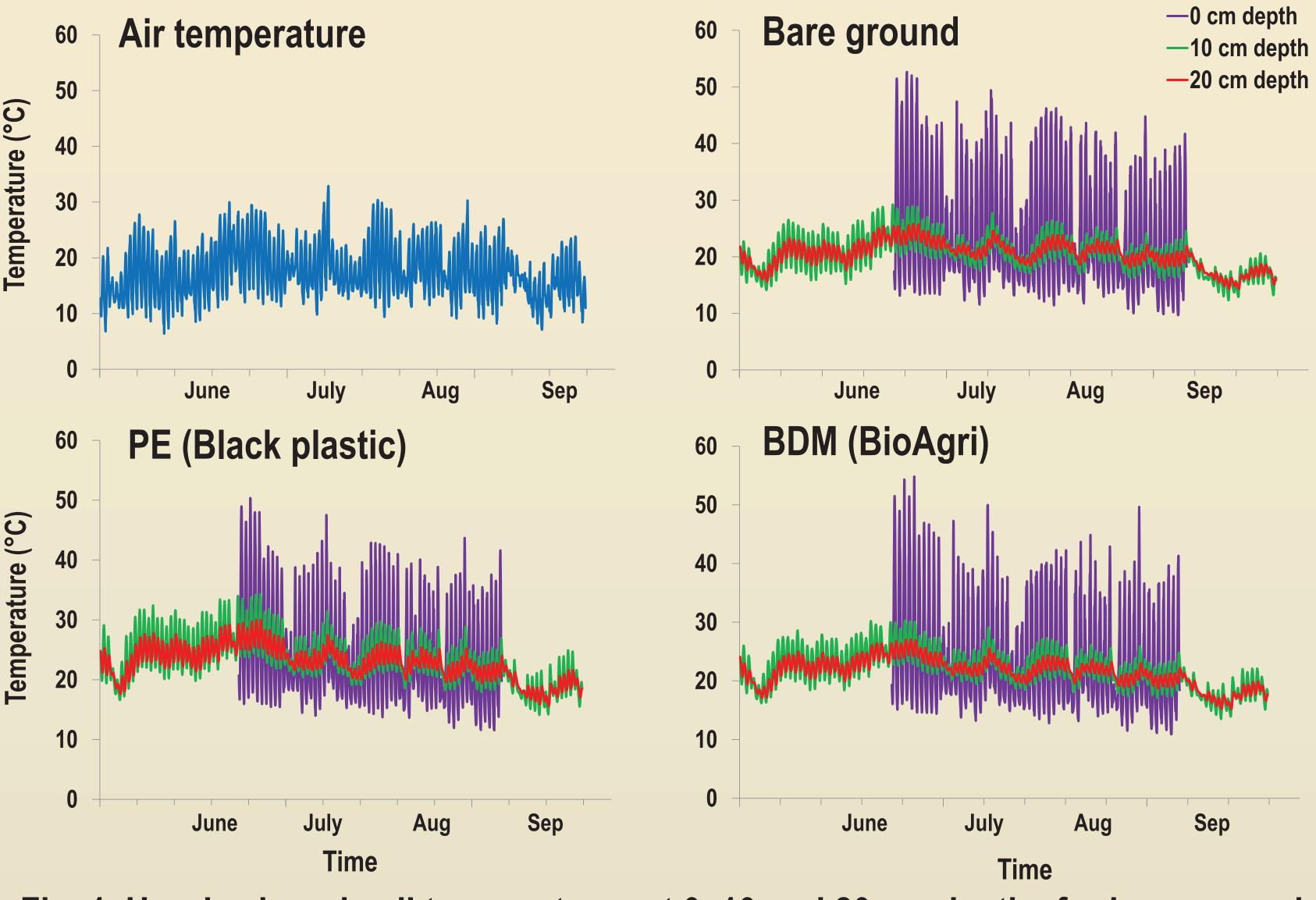
### **Objectives**

- > Examine light, temperature, and moisture flow dynamics in BDM plots.
- Evaluate BDM effects on quality and SOI potential for ground water pollution.

### **Materials and Methods**

**Locations:** Established in 2015 at Knoxville, TN and Mount Vernon, WA.

Soil quality: Tested soil biological, physical, and chemical parameters (Table 1).

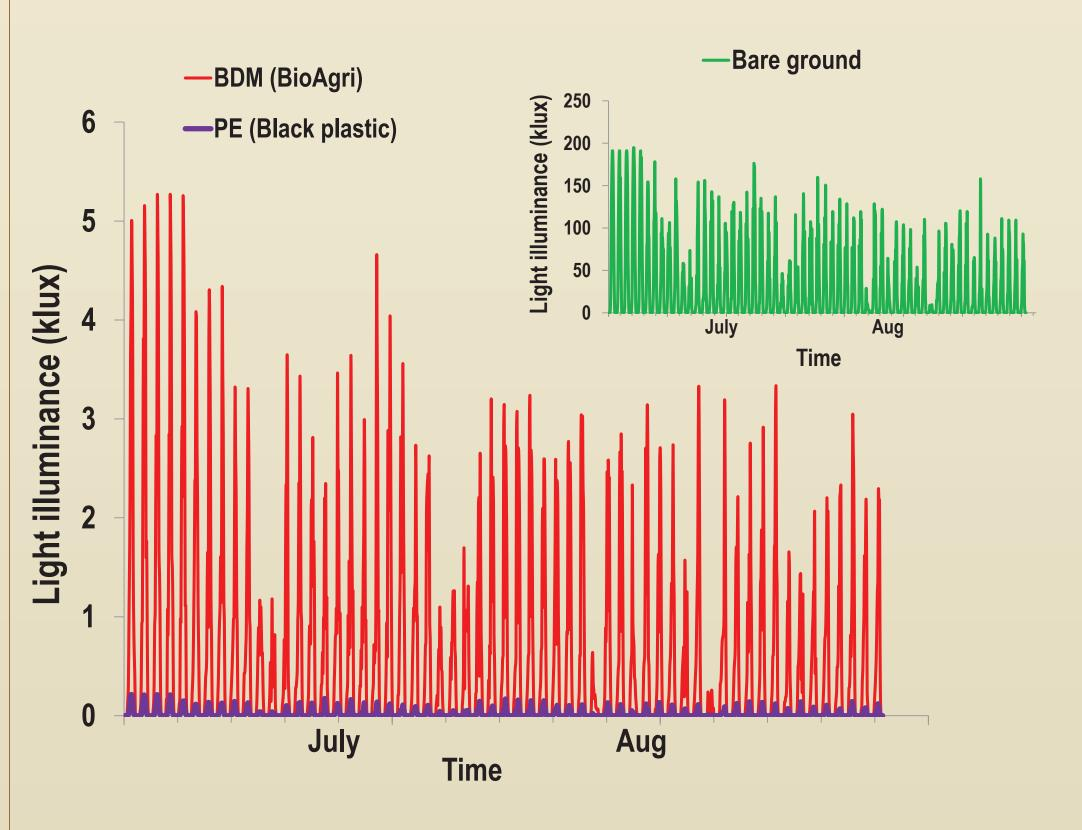


throughout the season at Mount Vernon, WA and during early crop season at Knoxville, TN (Fig. 2).

✓ The mulches reduced light penetration by more than one hundred thousand lux (Fig. 3). Overall, the PE mulch treatment was the most effective in preventing *light penetration.* 

Soil quality: No effects of BDM on the soil quality parameters tested after first year cropping season.

No water drainage during the growing Drainage: period.



**Treatments:** Four BDMs, plus bare ground, paper mulch, and PE as controls.

**Test crop:** Pie pumpkin (*Cucurbita pepo*)

#### Instrumentations:

- ✓ Decagon 5TM sensors at 10 and 20 cm soil depths.
- ✓ Hobo Pendant Temperature/Light Data Loggers at soil surface or directly underneath mulches (WA only).
- ✓ Drain Gauge G3 at 55 cm depth (WA only).
- ✓ Suction lysimeters at 30 cm depth (TN only).



Fig. 1. Hourly air and soil temperatures at 0, 10 and 20 cm depths for bare ground, PE, and BioAgri at Mount Vernon, WA.

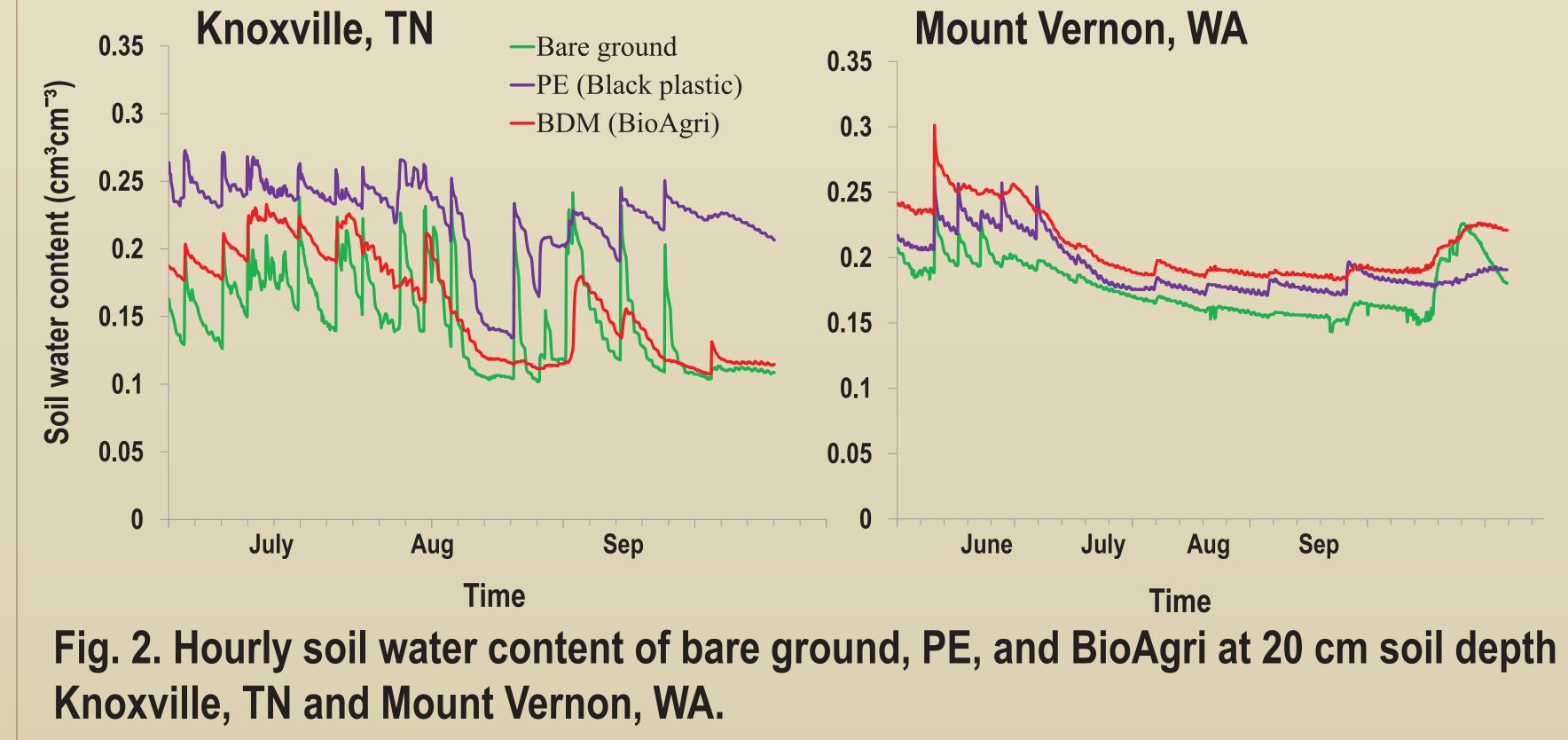


Fig. 3. Hourly light penetration of Bare ground, PE, and BioAgri at Washington.

## Conclusions

Microclimate varies with mulch type, which affects crop growth and productivity. There were no effects of the mulch treatments on soil quality.

Site	Soil texture	Agg. Stability	Bulk density	Organic matter	Soil respiration	Soil pH	Soil EC	NO <sub>3</sub> -N
Sile	lexiure	%	g cm <sup>-3</sup>	%	kg CO <sub>2</sub> ha <sup>-1</sup> d <sup>-1</sup>	рп	dS m <sup>-1</sup>	kg ha⁻¹
KV	Sandy L.	23.7	1.41	1.43	56.9	6.1	0.07	32.0
MV	Silt L.	25.3	1.31	2.36	20.3	6.6	0.03	13.7
Table 1. Initial soil characteristics at Knoxville and Mount Vernon field sites.								



This material is based upon work that is supported by the National Institute of Food and Agriculture, U.S. Department of Agriculture, under award number 2014-51181-22382. We acknowledge farm crews at TN and WA for their support, and Decagon Devices for providing instrumentations.

