

# Effect of Long-Term (35 years) No-Till and Conventional Tillage Systems on **Soil Quality**

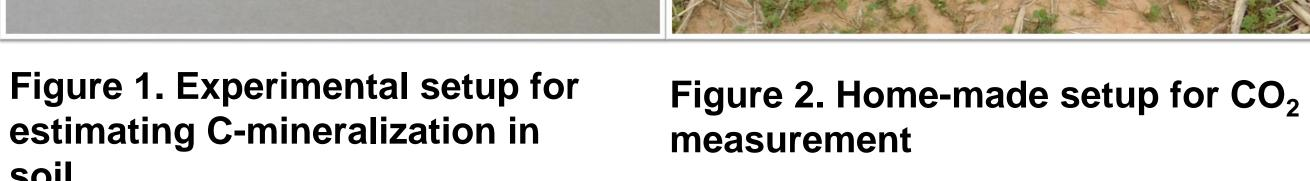
Prabhu Govindasamy, Jake Mowrer, Tony Provin, Frank Hons, Nithya Rajan and Muthu Bagavathiannan Department of Soil and Crop Sciences, Texas A&M University, College station, TX E-mail: bsa\_03070@tamu.edu

## Introduction

- No tillage (NT) systems are more beneficial in improving soil organic carbon and reducing carbon mineralization (C-min) as well as carbondioxide  $(CO_2)$  emission compared to conventional tillage (CT) systems (Wright and Hons 2005; Kushwah et al. 2016).
- The existing reports are inconsistent because of differences in soil type and climate (Al-Kaisi and Yin 2005).



soil



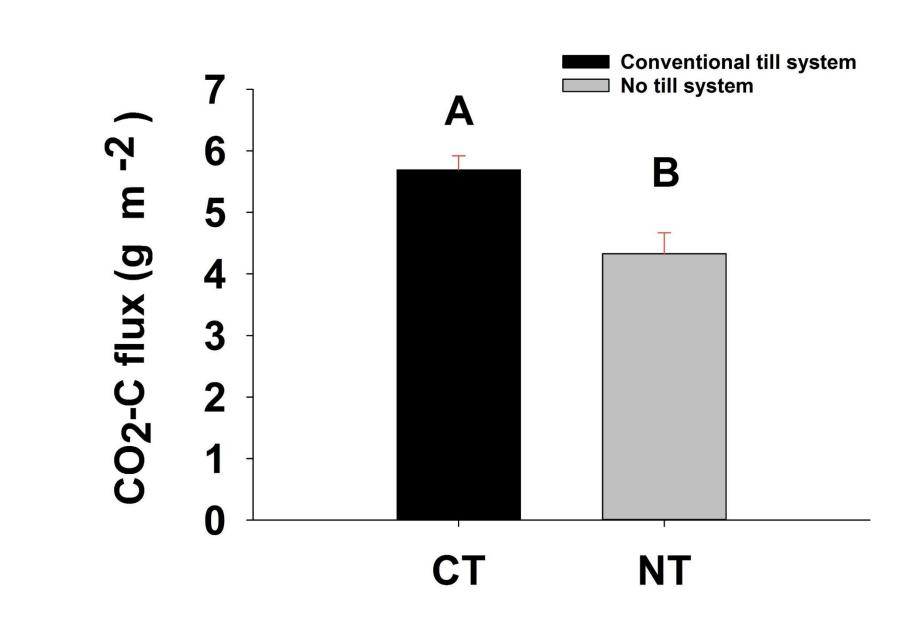


Figure 5. Effect of tillage systems on CO<sub>2</sub> emission



The goal of this study was to understand the impact of tillage regimes on soil quality in a semi-arid climate in Eastern Texas.

## Hypothesis

Residue management and minimal soil disturbance in the NT system improve soil quality and minimize  $CO_2$  emissions compared to the CT system.

## Objective

Determine the impact of long-term NT and CT systems on soil organic carbon, C-min and  $CO_2$ emissions.

**Materials and Methods** 

#### **Results and Discussion**

- At 0-5 cm depth, the NT system had higher cumulative C-min rates and organic carbon levels compared to the CT system (Figures 3, 6).
- However, at 5-10 cm depth, cumulative C-min and CO<sub>2</sub> emission were higher in the CT system compared to the NT system (Figures 4, 5).
- Retention of quality crop residues, enhanced activity of soil microorganisms and minimal soil disturbance are likely responsible for the higher C-min, organic carbon content and lower  $CO_2$ emission observed in the NT system.
- Soil inversion in the CT system may likely have led to an increase in C-min at 5-10 cm.
- In-situ measurement of  $CO_2$  emission using the

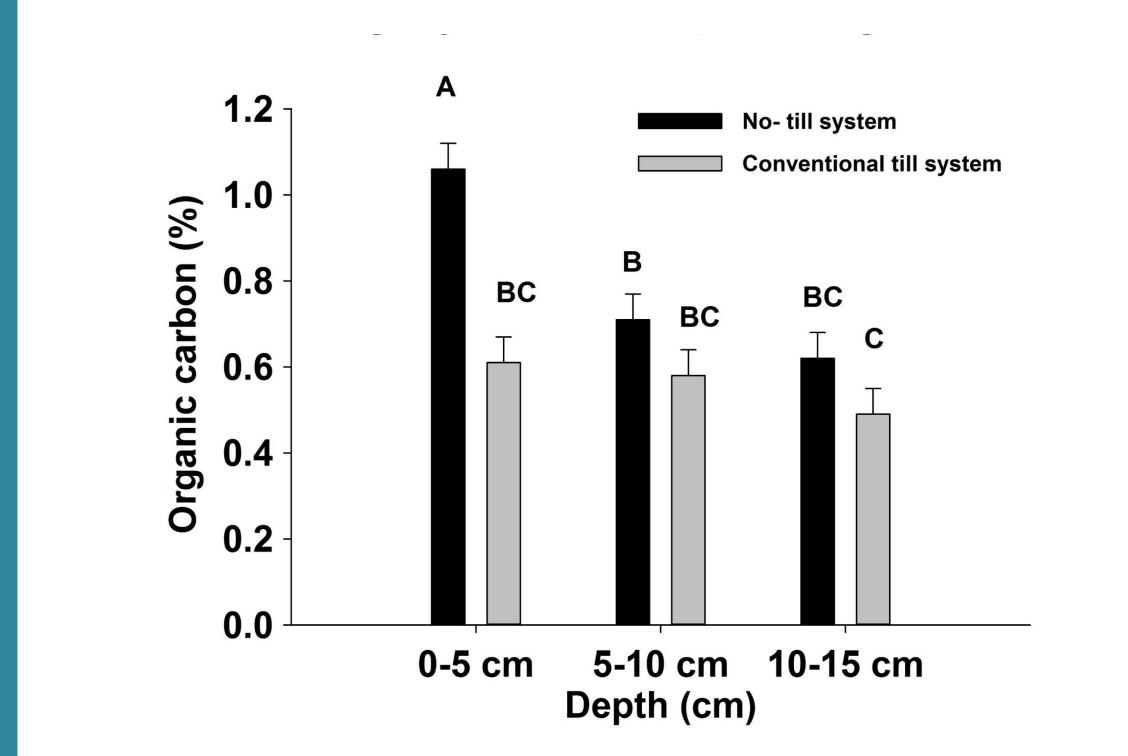


Figure 6. Effect of tillage systems on soil organic carbon (%) content

### Conclusion

The NT system had a positive impact on carbon-mineralization and CO<sub>2</sub>-C flux.

- A long-term tillage experiment was initiated in 1982 in College Station, TX with 2 treatments (CT and NT) and 4 replications in a randomized complete block design.
- The plots have been planted each year with sorghum as a monocrop in 1-m wide rows.
- Observations on soil organic carbon, C-min and CO<sub>2</sub> emission were carried out after crop harvest in 2016.
- Soil organic carbon content was determined at 0-5, 5-10 and 10-20 cm depths using the combustion method (McGeehan et al. 1988).
- A laboratory incubation study (Figure 1) was conducted to quantify the rate of C-min for a 21-day period.
- An in-situ low cost methodology was developed

titration method appears to be reliable, but the static nature of the chamber may lead to an under- estimation of actual  $CO_2$  emission levels.

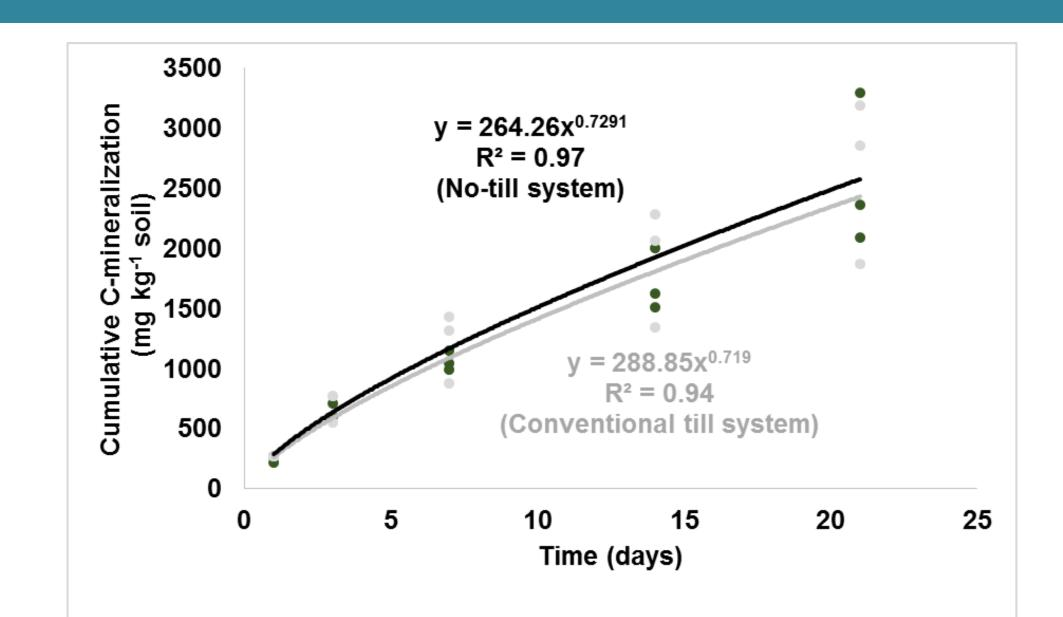
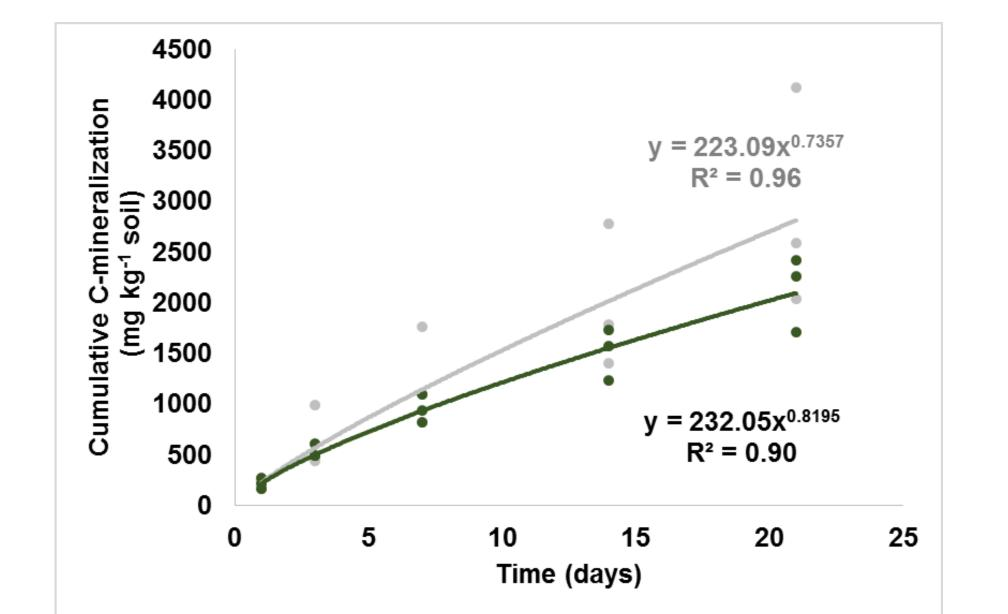


Figure 3. Cumulative C-mineralization rates at 0-5 cm depth



- The NT system is more beneficial and sustainable compared to the CT system in terms of soil quality improvement.
- The titration method is cost-effective and can be an alternative to high cost modern observation systems.

### References

- Al-Kaisi M, Yin X, 2005. Tillage and crop residue effects on soil carbon and carbon dioxide emission in corn-soybean rotations. J environ quality 34, 437–45.
- Anderson, JPE, 1982, Soil respiration. p. 831–853. In A.L. Page et al. (ed.) Methods of soil analysis. Part. 2. Chemical and microbiological properties. 2nd ed. ASA and SSSA. Madison, WI.
- McGeehan SL, Naylor DV, 1988, Automated instrumental analysis of carbon and nitrogen in plant and soil samples. Commun Soil Sci Plant Anal 19:493.
- Wright AL, Hons FM, 2005. Carbon and nitrogen sequestration and soil aggregation under sorghum cropping sequences. Bio Fertil Soils 41, 95–100.

#### based on (Anderson 1982) for measuring $CO_2$

#### emissions under field conditions after harvest

#### (Figure 2).

(SAS 9.4)

#### ANOVA was carried out using PROC GLM

#### Figure 4. Cumulative C-mineralization rates at 5-10 cm depth



The first author acknowledges graduate fellowship (ICAR-IF) from the Indian Council of

Agricultural Research.